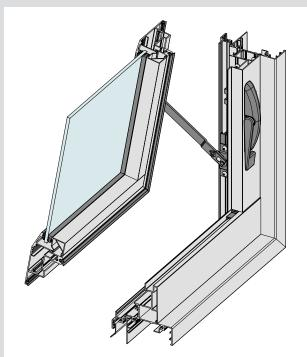
Designer series | series 616tr MAGNUM™ AWNING/CASEMENT WINDOW WITH TRUTH™






KEY FEATURES


- This high performance awning/casement window has been designed to complement our existing high performance range of Designer Series windows and doors.
- Designed to accept Truth[™] hardware. This allows us to offer very large casements and awnings fitted with scissor type winders with jamb to stile latches that secure the sashes in the closed position.
- The Truth[™] hardware can resist very high negative wind loads with the use of winders and side latches.
- Low air infiltration, makes the product suitable for airconditioned buildings.
- I02mm frames, mullion and transom have a soft 2mm internal radius.
- On casements it's possible to clean the external glass face when the sash is in the 90° open position.
- Truth[™] awning/casement can be fitted with flyscreens.



Truth[™] side latching mechanisims secure the sashes in the closed position, allowing the window to resist high negative wind loads.



The compact Truth™ winder has a foldaway handle for a sleek appearance.



Truth[™] awning and casement windows can be fitted with flyscreens.



Series 616TR sashes are hung on heavy duty four bar stays (aluminium or stainless steel).

GENERAL

NB: Maximum panel height and width of Awning sashes are interdependent.

Max Panel Height* A/ @2400w = 800H C/ 2100mm

Max Panel Width* A/ @2100h = 900w C/ 1000mm



Max Glass Thickness 24mm Frame Depth 102mm

ENERGY UW Range 4.2-6.9 SHGC Range 0.14-0.56 WEATHER

Maximum Water 450 Pa.

ACOUSTICS

This product has not been acoustics tested. AWS anticipates this product's acoustic performance will be in-line with Series 616.

vantagealuminium.com.au/616TR